MSKSEMI















ESD

TVS

TSS

MOV

GDT

PLED

Broduct data speet





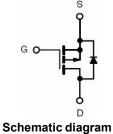
General Features

• $V_{DS} = -20V, I_{D} = -3A$

 $R_{DS(ON)} < 140 m\Omega$ @ $V_{GS} \text{=-}2.5 V$

 $R_{DS(ON)}$ < 110m Ω @ V_{GS} =-4.5V

- High power and current handing capability
- Lead free product is acquired
- Surface mount package





Application

- PWM applications
- Load switch
- Power management

Absolute Maximum Ratings (T_A=25℃unless otherwise noted)

Parameter	Symbol	Limit	Unit
Drain-Source Voltage	V _{DS}	-20	V
Gate-Source Voltage	V _{GS}	±12	V
Drain Current-Continuous	I _D	-3	Α
Drain Current -Pulsed (Note 1)	I _{DM}	-10	Α
Maximum Power Dissipation	P _D	1	W
Operating Junction and Storage Temperature Range	T_{J},T_{STG}	-55 To 150	$^{\circ}$ C

Thermal Characteristic

Thermal Resistance, Junction-to-Ambient (Note 2)	R _{0JA}	125	°C/W
--	------------------	-----	------

Electrical Characteristics (T_A=25°C unless otherwise noted)

Parameter	Symbol	Condition	Min	Тур	Max	Unit
Off Characteristics						
Drain-Source Breakdown Voltage	BV _{DSS}	V _{GS} =0V I _D =-250μA	-20	-24	-	٧
Zero Gate Voltage Drain Current	I _{DSS}	V _{DS} =-20V,V _{GS} =0V	-	-	-1	μA



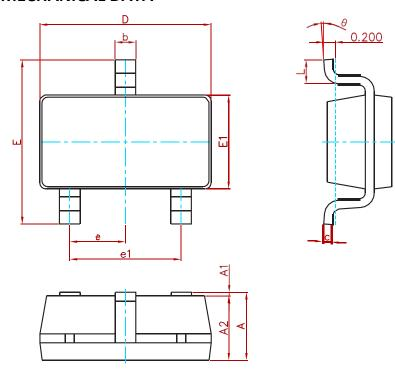


Parameter	Symbol	Condition	Min	Тур	Max	Unit
Gate-Body Leakage Current	I _{GSS}	V _{GS} =±12V,V _{DS} =0V	-	-	±100	nA
On Characteristics (Note 3)						
Gate Threshold Voltage	V _{GS(th)}	V _{DS} =V _{GS} ,I _D =-250μA	-0.4	-0.7	-1	V
Drain-Source On-State Resistance	Б	V _{GS} =-4.5V, I _D =-3A	-	64	110	mΩ
	R _{DS(ON)}	V _{GS} =-2.5V, I _D =-2A	-	89	140	mΩ
Forward Transconductance	g Fs	V _{DS} =-5V,I _D =-2A	5	-	-	S
Dynamic Characteristics (Note4)	,		'			
Input Capacitance	C _{lss}	V _{DS} =-10V,V _{GS} =0V,	-	405	-	PF
Output Capacitance	Coss		-	75	-	PF
Reverse Transfer Capacitance	C _{rss}	F=1.0MHz	-	55	-	PF
Switching Characteristics (Note 4)						
Turn-on Delay Time	t _{d(on)}		-	11	-	nS
Turn-on Rise Time	t _r	V_{DD} =-10 V , I_{D} =-1 A	-	35	-	nS
Turn-Off Delay Time	t _{d(off)}	V_{GS} =-4.5 V , R_{GEN} =10 Ω	-	30	-	nS
Turn-Off Fall Time	t _f		-	10	-	nS
Total Gate Charge	Qg	\/ - 40\/ - 24	-	3.3	12	nC
Gate-Source Charge	Q _{gs}	V_{DS} =-10V, I_{D} =-3A,	-	0.7	-	nC
Gate-Drain Charge	Q_{gd}	V _{GS} =-2.5V	-	1.3	-	nC
Drain-Source Diode Characteristics			•			
Diode Forward Voltage (Note 3)	V _{SD}	V _{GS} =0V,I _S =1.3A	-	-	-1.2	V
Diode Forward Current (Note 2)	Is		-	-	-3	Α

- 1. Repetitive Rating: Pulse width limited by maximum junction temperature.
- 2. Surface Mounted on FR4 Board, t ≤ 10 sec.
- **3.** Pulse Test: Pulse Width ≤ 300µs, Duty Cycle ≤ 2%.
- **4.** Guaranteed by design, not subject to production

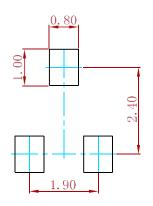


PACKAGE MECHANICAL DATA



Symbol	Dimensions In Millimeters		Dimension	s In Inches	
Syllibol	Min.	Max.	Min.	Max.	
А	1.050	1.250	0.041	0.049	
A1	0.000	0.100	0.000	0.004	
A2	1.050	1.150	0.041	0.045	
b	0.300	0.500	0.012	0.020	
С	0.100	0.200	0.004	0.008	
D	2.820	3.020	0.111	0.119	
E1	1.500	1.700	0.059	0.067	
E	2.650	2.950	0.104	0.116	
е	0.950(BSC)		0.037	(BSC)	
e1	1.800	2.000	0.071	0.079	
L	0.300	0.600	0.012	0.024	
0	0°	8°	0°	8°	

Suggested Pad Layout



- 1.Controlling dimension:in millimeters.
- 2.General tolerance:± 0.05mm.
- 3. The pad layout is for reference purposes only.

REEL SPECIFICATION

P/N	PKG	QTY
SI2301AI-MS	SOT-23	3000



Attention

- Any and all MSKSEMI Semiconductor products described or contained herein do not have specifications that can handle applications that require extremely high levels of reliability, such as life-support systems, aircraft's control systems, or other applications whose failure can be reasonably expected to result in serious physical and/or material damage. Consult with your MSKSEMI Semiconductor representative nearest you before using any MSKSEMI Semiconductor products described or contained herein in such applications.
- MSKSEMI Semiconductor assumes no responsibility for equipment failures that result from using products at values that exceed, even momentarily, rated values (such as maximum ratings, operating condition ranges, or other parameters) listed in products specificationsof any andall MSKSEMI Semiconductor products described orcontained herein.
- Specifications of any and all MSKSEMI Semiconductor products described or contained herein stipulate the performance, characteristics, and functions of the described products in the independent state, and are not guarantees of the performance, characteristics, and functions of the described products as mounted in the customer's products or equipment. To verify symptoms and states that cannot be evaluated in an independent device, the customer should always evaluate and test devices mounted in the customer's products or equipment.
- MSKSEMI Semiconductor. strives to supply high-quality high-reliability products. However, any and all semiconductor products fail with someprobability. It is possiblethat these probabilistic failures could give rise to accidents or events that could endanger human lives, that could give rise to smoke or fire, or that could cause damage to other property. When designing equipment, adopt safety measures so that these kinds of accidents or events cannot occur. Such measures include but are not limited to protective circuits anderror prevention circuitsfor safedesign, redundant design, and structural design.
- In the event that any or all MSKSEMI Semiconductor products(including technical data, services) described or contained herein are controlled under any of applicable local export control laws and regulations, such products must not be exported without obtaining the export license from theauthorities concerned in accordance with the above law.
- No part of this publication may be reproduced or transmitted in any form or by any means, electronic or mechanical, including photocopying and recording, or any information storage or retrieval system, or otherwise, without the prior written permission of MSKSEMI Semiconductor.
- Information (including circuit diagrams and circuit parameters) herein is for example only; it is not guaranteed for volume production. MSKSEMI Semiconductor believes information herein is accurate and reliable, but no guarantees are made or implied regarding its use or any infringementsof intellectual property rights or other rightsof third parties.
- Any and all information described or contained herein are subject to change without notice due to product/technology improvement, etc. Whendesigning equipment, referto the "Delivery Specification" for the MSKSEMI Semiconductor productthat you intend to use.